



BUREAU OF CUSTOMS

A modernized and credible customs administration that upholds good governance and is among the world's best

02 June 2025

CUSTOMS, MEMORANDUM CIRCULAR NO. 115-2025

TO

ASSISTANT COMMISSIONER

ALL DEPUTY COMMISSIONERS

ALL DIRECTORS AND DIVISION CHIEFS

ALL DISTRICT AND SUB-PORT COLLECTORS

ALL OTHERS CONCERNED

SUBJECT :

EXECUTIVE ORDER NO. 87

This has reference to the e-mail dated 27 May 2025 from Central Records Management Division, Department of Finance relative to Executive Order No. 87 dated 21 May 2025 entitled: "UPDATING THE LIST OF DESIGNATED STATISTICAL ACTIVITIES THAT WILL GENERATE CRITICAL DATA FOR DECISION-MAKING OF THE GOVERNMENT AND PRIVATE SECTORS".

For records purposes, please disseminate this circular throughout your respective offices and submit the necessary confirmation within fifteen (15) days from receipt hereof.

For your information and guidance.

BIENVENIDO Y. RUBIO Commissione

Cmc NO. 115-2025 p. 2



BY THE PRESIDENT OF THE PHILIPPINES

EXECUTIVE ORDER NO. 87

UPDATING THE LIST OF DESIGNATED STATISTICAL ACTIVITIES THAT WILL GENERATE CRITICAL DATA FOR DECISION-MAKING OF THE GOVERNMENT AND PRIVATE SECTORS

WHEREAS, Executive Order (EO) No. 352 (s. 1996) established the System of Designated Statistics as a framework used by the national government to identify, prioritize and organize the collection, production and dissemination of key statistical data through the conduct of designated statistical activities;

WHEREAS, designated statistical activities pertain to the specific tasks or activities, such as censuses and surveys, to be conducted by government agencies to generate critical data that are essential for economic planning, program development, and policy-making by both the government and private sectors;

WHEREAS, Republic Act (RA) No. 10625 or the "Philippine Statistical Act of 2013" created the Philippine Statistics Authority (PSA) as the central statistical authority of the national government mandated to develop and maintain appropriate frameworks and standards for the collection, processing, analysis and dissemination of data;

WHEREAS, RA No. 10625 further established the PSA Board as the highest policy-making body on matters related to government statistical operations, data quality standards, and classification of collected data;

WHEREAS, consistent with its duties and functions under RA No. 10625, the PSA Board, through Resolution No. 16 (s. 2024), resolved to approve and adopt the updated list of designated statistical activities under EO No. 352;

WHEREAS, updating the list of designated statistical activities under EO No. 352 aims to ensure the availability of reliable data that reflect the current state of the Philippine economy and socioeconomic growth, enabling data-driven policy-making that better address the nation's evolving needs and challenges; and

WHEREAS, Section 17, Article VII of the Constitution mandates the President to ensure the faithful execution of laws;



cmc No. 115-2025 P.3

NOW, THEREFORE, I, FERDINAND R. MARCOS, JR., President of the Philippines, by virtue of the powers vested in me by the Constitution and existing laws, do hereby order:

Section 1. Adoption. The updated list of designated statistical activities attached as Annex A hereof, is hereby adopted. The updated list of designated statistical activities shall support the generation of critical and essential data for administrators, planners and policy-makers in both the government and private sectors.

Any modification, addition, or deletion in Annex A hereof shall be approved by the PSA Board.

Section 2. Reporting and Dissemination. To ensure timely dissemination of statistical data to the public, all concerned government agencies are hereby directed to submit the results of the conduct of the designated statistical activities and administrative reports to the PSA within the timeframes designated and approved by the PSA Board.

Section 3. Adherence to Official Statistical Standards. All designated statistical activities shall conform to official statistical standards, including classifications, frameworks, methodologies, concepts, and definitions, as approved by the PSA Board. Any improvements or revisions to these standards shall be adopted by implementing agencies only upon the approval of the PSA Board.

Section 4. Agency Support. All concerned government departments, agencies, bureaus, offices and instrumentalities, including government-owned or -controlled corporations, are hereby directed, and local government units and the private sector are hereby encouraged, to undertake efforts in support of the implementation of this Order.

Section 5. Funding. The amounts necessary to carry out the implementation of this Order shall be charged against the current and available appropriations of the PSA and the Implementing Agencies under Annex A hereof, subject to pertinent budgeting, accounting, and auditing laws, rules and regulations. Thereafter, the funding requirements necessary for the continued implementation of this Order shall be included in the budget proposals of the PSA and the Implementing Agencies, subject to the usual budget preparation process.

Section 6. Separability. If any part or provision of this Order is declared invalid or unconstitutional, the provisions not affected thereby shall remain in full force and effect.

Section 7. Repeal. EO No. 352 (s. 1996) is hereby repealed. All other issuances, orders, rules and regulations, or parts thereof, that are inconsistent with this Order, are hereby repealed or modified accordingly.

Section 8. Effectivity. This Order shall take effect immediately upon its publication in the Official Gazette or in a newspaper of general circulation.



CMC NO. 115-2025 P. 4

DONE, in the City of Manila, this 21st day of year of Our Lord, Two Thousand and Twenty-Five.

May

, in the

By the President:

LUCAS P. BERSAMIN

Executive Secretary

7 CONUM DEFORM



Office of the President MALACAÑANG RECORDS OFFICE

CERTATED COPY

atty. lovelx.v. tolentino-nava

MCANTIZZ DIRECTOR IV

(me No. 115-2025 p. 5

A

CMC NO . 115-2025 p. 6



Updated List of Designated Statistical Activities

Designated Statistical Activity	Implementing Agency	Key Statistics/ Indicators	Frequency of Conduct	Geographic Disaggregation	Schedule of Data Dissemination/Release
A. Censuses	ad a city mobility of the Philade in a Philade for the season and have the city of a community and an extension	annen en kar derreta erkon anderen erken erken erken er en	all for the Paris Angular containing to the state of the	annan ang kantang spentangan ta Santangan ang Papagan ang kangan ta basan sa Santang Santang ang Papagan ang k	
Census of Population and Housing	PSA	Total Population Count Population Growth Rate	Every 10 years	National Regional Provincial City/Municipality Barangay	Before the end of every census year for population figures from national down to barangay levels
		 Household Population Count Institutional Population Count Proportion of Urban Population who are Informal Settlers Population by Age Group Dependency Ratio Median Age Sex Ratio Proportion of Population with Registered Birth Proportion of Population with Functional Difficulty Population by Religious Affiliation Distribution of Population by Ethnicity Distribution of Population by Citizenship Number of Households Inventory of Housing Units Number of Buildings/Housing Units 		National Regional Provincial City/Municipality Barangay Urban/Rural	Not later than 12 months after the conduct
		by Type	ny afanin'i Galamana, managa ny salatana ao	The second of th	05232509FC00

MAY 2.3 2025 MAY 2



Desi	gnated Statistical Activity	Implementing Agency	Key Statistics/ Indicators	Frequency of Conduct	Geographic Disaggregation	Schedule of Data Dissemination/Release
			18. Distribution of Building/Housing Units by Type of Main Construction Materials (Roof, Outer Walls, and Floor) 19. Proportion of Households with Secured Housing Tenure 20. Urban-Rural Classification of Barangays	anne anne dell'el Manimille er del 19 mars del 1887, unità del minerio delle se se s		
			21. Population Density		National Regional Provincial City/Municipality	
2.	Mid-Decade Census of Population	PSA	Total Population Count Population Growth Rate	Every 10 years	National Regional Provincial City/Municipality Barangay	Before the end of every census year for population figures from national down to barangay levels
			3. Household Population Count 4. Institutional Population Count 5. Proportion of Urban Population who are Informal Settlers 6. Population by Age Group 7. Dependency Ratio 8. Median Age 9. Sex Ratio 10. Proportion of Population with Registered Birth		National Regional Provincial City/Municipality Barangay Urban/Rural	Not later than 12 months after the conduct



Desi	gnated Statistical Activity	Implementing Agency	Key Statistics/ Indicators	Frequency of Conduct	Geographic Disaggregation	Schedule of Data Dissemination/Release
			11. Proportion of Population with Functional Difficulty 12. Population by Religious Affiliation 13. Distribution of Population by Ethnicity 14. Distribution of Population by Citizenship 15. Urban-Rural Classification of Barangays 16. Population Density		National Regional Provincial City/Municipality	
3.	Community-Based Monitoring System	PSA	1. Multidimensional Poverty Index 2. Proportion of households with access to electricity 3. Proportion of households with primary reliance on clean fuels and technology 4. Proportion of households with access to basic drinking water services 5. Proportion of households with access to (a) basic sanitation services and (b) handwashing facility with soap and water	Every three years July 2024 May 2027 May 2030	National (synchronized) Regional (synchronized) Provincial (synchronized) City/Municipality Barangay	Preliminary: Not later than nine months after the conduct Final: Not later than 12 months after the conduct

(MC NO. 115-2025- p. 9



Designated Statistical Activity	Implementing Agency	Key Statistics/ Indicators	Frequency of Conduct	Geographic Disaggregation	Schedule of Data Dissemination/Release
		6. Proportion of households with access to secure tenure 7. Proportion of households with owned or owner-like possession of housing units 8. Prevalence of moderate or severe food insecurity among households, based on the Food Insecurity Experience Scale 9. Proportion of households with exposure to internet 10. Proportion of women in managerial positions 11. Proportion of self-employed and unpaid family workers 12. Unemployment rate 13. Proportion of youth (aged 15-24 years) not in education, employment or training 14. Proportion of children aged 5–17 years engaged in child labour (excluding work at night) 15. Proportion of households with an account at a bank or other financial institution or with a mobile money service provider			



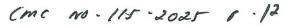
Desi	gnated Statistical Activity	Implementing Agency	Key Statistics/ Indicators	Frequency of Conduct	Geographic Disaggregation	Schedule of Data Dissemination/Release
			16. Manufacturing employment as a proportion of total employment 17. Proportion of urban population who are informal settlers 18. Proportion of households that feel safe walking alone around the area they live at night 19. Location of service facilities 20. Location and status of government projects			
4.	Census of Agriculture and Fisheries	PSA	 Number and Area of Holdings/Farms Number of heads/birds Number and Surface Area of Aquaculture Farms Number of Inland, Municipal, and Commercial Fishing Operations 	Every 10 years May 2032	National Regional Provincial City/Municipality	Preliminary: Not later than six months after the conduct Final: Not later than 12 months after the conduct
5.	Census of Philippine Business and Industry	PSA	Total employment Total revenue Total expense Total Compensation E-Commerce transactions Women-led Establishments	Every five years April 2024 April 2029	National Regional (industry sub-class) Provincial (industry section)	Not later than 12 months after the distribution



CMC NO. 115-2020 p.11

Des	ignated Statistical Activity	Implementing Agency	Key Statistics/ Indicators	Frequency of Conduct	Geographic Disaggregation	Schedule of Data Dissernination/Release
В.	Surveys					
G.	National Demographic and Health Survey	PSA	Total Fertility Rate Age-specific fertility rate Neonatal mortality rate Infant mortality rate* Under-five mortality rate* Contraceptive Prevalence Rate (Traditional and Modern Methods) Proportion of births attended by skilled health personnel Proportion of women and girls aged 15 years and older subjected to violence in the previous 12 months	Every three years March 2025 March 2028	National Regional	Preliminary: Not later than the end of the reference year Final: Not later than 12 months after the reference year
7.	National Nutrition Survey	DOST-FNRI	See Annex BR-16-20241115- 01a	Every five years February 2023 February 2028	National Regional (varies per indicator)	Preliminary: Not later than six months after the reference year Final: Not later than 12 months after the reference year
8.	Updating of the Nutritional Status of Filipino Children and Other Population Groups	DOST-FNRI	Measures of malnutrition 1. Prevalence of underweight/wasting/stunt ing by age group and by sex 2. Prevalence of nutritionally-at-risk pregnant women 3. Prevalence of underweight among	Two years after the conduct of NNS February 2025 February 2030	National Regional (varies per indicator)	Preliminary: Not later than six months after the reference year Final: Not later than 12 months after the reference year

^{*} Designated statistical indicator (as of December 2023)





Designated Statistical Activity	Implementing Agency	Key Statistics/ Indicators	Frequency of Conduct	Geographic Disaggregation	Schedule of Data Dissemination/Release
		lactating mothers (chronic energy deficiency) Food consumption and nutrient intake and adequacies 1. Infant feeding practices 1.a. Proportion of infants under 6 months old who are exclusively breastfed 1.b. Proportion of infants 6 to 8 months who received complementary feeding 1.c. Proportion of children 6-23 months old meeting the minimum acceptable diet (MAD) by breastfeeding status 1.d. Proportion of children 6-23 months old meeting the minimum dietary diversity by breastfeeding status Household Food Insecurity 1. Prevalence of moderate to severe food insecurity			



CMC N6.115-2025 p. 13

Desig	gnated Statistical Activity	Implementing Agency	Key Statistics/ Indicators	Frequency of Conduct	Geographic Disaggregation	Schedule of Data Dissemination/Release
9.	Family Income and Expenditure Survey	PSA	1. Number of Families, Total and Average Annual Family Income and Expenditure 2. Total and Average Annual Family Income, by Income Decile Class 3. Total and Average Annual Family Expenditure, by Income Decile Class 4. Distribution of Family Income, by Main Source of Income 5. Gini Coefficient 6. Total Annual Family Expenditure, by Major Expenditure Group	Every two years Two separate visits 2025 A. First visit — July 2025 B. Second visit — January 2026 2027 A. First visit — July 2027 B. Second visit — July 2027 B. Second visit — January 2028	National Regional Provincial Highly Urbanized Cities	Preliminary: Not later than eight months after the reference year Final: Not later than 15 months after the reference year
10.	Functional Literacy, Education, and Mass Media Survey	PSA	Basic literacy rate for ages 5 and over, by sex* Functional literacy rate of population 10 to 64 years old, by sex* Digital literacy	Every three years October 2024 October 2027	National, Regional Provincial Highly Urbanized Cities	Not later than eight months after the reference year
And department of the state of			Functional literacy rate based on Program for International Assessment of Adult Competencies		National	
11.	Labor Force Survey	PSA	Labor Force Rate and Level Employment Rate and Level	Quarterly Rounds (January, April, July and October)	National Regional	Not later than 35 days after the reference period

^{*} Designated statistical indicator (as of December 2023)



CMC NO. 115 - 2025 P. 14

Desig	gnated Statistical Activity	Implementing Agency	Key Statistics/ Indicators	Frequency of Conduct	Geographic Disaggregation	Schedule of Data Dissemination/Release
			3. Unemployment Rate and Level 4. Underemployment Rate and Level 5. Youth Employment Rate and Level (15 to 24 yrs)	Monthly Rounds (February, March, May, June, August, September, November, December)	National	Not later than 30 days after the reference month
			old)	Annual	National Regional Provincial Highly Urbanized Cities	Not later than three months after the reference year
12.	Survey on Overseas Filipinos	PSA	Distribution of Overseas Filipino Workers by Type, Sex, Age Group, Major Occupation, Place of Work, and Cash Remittances Total and Average Remittance in Cash and in Kind of Overseas Contract and Filipino Workers	Annual	National	Not later than six months after the reference year
13.	National Migration Survey	PSA	Lifetime Migration Levels and Rate Period Migration Levels and Rate Internal Migration Levels and Rate International Migration Levels and Rate	Every 10 years August 2025	National Regional	Not later than 12 months after the reference year
14.	Household Survey on Domestic Visitors	PSA/DOT	Average Expenditure (Independent Travelers and Package Tour)	Every three years	National Regional	Preliminary: Not later than 12 months after the reference year



Desig	gnated Statistical Activity	Implementing Agency	Key Statistics/Indicators	Frequency of Conduct	Geographic Disaggregation	Schedule of Data Dissemination/Release
			2. Average Length of Stay 3. Average Number of Trips per Traveler 4. Total Number of Domestic Trips 5. Number of non-paying visitors received by households 6. Expenditures paid on behalf of visitors 7. Average Number of Outbound Trips per Traveler 8. Average Daily Expenditure of Outbound Visitors 9. Number of households with Most Recent Stay in the Second Home 10. Average Length of Stay in Second Home 11. Average Monthly Expenses During the Most Recent Stay (in PhP)	Q1 or Q2 2025 (Reference Travel: January to December 2024)		Final: Not later than 24 months after the reference year
15.	Palay Production Survey	PSA	Volume of Production Area Harvested	Quarterly	National Regional (except NCR) Provincial	Q1 to Q3: Not later than 29 days after the reference quarter Q4: Not later than 20 days after the reference quarter
manufacture of a manufacture observed above to the contract of			Seasonally Adjusted Palay Production and Farmgate Price*	Quarterly	National	Not later than 40 days after the reference quarter

^{*} Designated statistical indicator (as of December 2023)



Desig	gnated Statistical Activity	Implementing Agency	Key Statistics/ Indicators	Frequency of Conduct	Geographic Disaggregation	Schedule of Data Dissemination/Release
		auricht eine für der frei frei der frei	Value of Production in Agriculture and Fisheries	Quarterly	National (for selected commodities/species)	Q1 to Q3: Not later than 39 days after the reference quarter Q4: Not later than 29 days after the reference quarter
				Annual	National (for selected commodities/species)	Preliminary: Not later than 29 days after the reference year Revised: Not later than 129 days after the reference year
					Regional (for selected commodities/species)	Not later than 120 days after the reference year
	The control of the co			i i	Provincial (by commodity group)	Not later than nine months after the reference year
			Seasonally Adjusted Value of Production in Agriculture and Fisheries	Quarterly	National (for selected commodities/species)	Q1 to Q3: Not later than 39 days after the reference quarter Q4: Not later than 29 days after the reference quarter
			6. Producer Price Index for Agriculture*	Quarterly	National Regional (except NCR)	Not later than 60 days after the reference quarter
16.	Farm Price Survey for Palay	PSA	Farmgate Prices of Palay	y Monthly	National Regional (except NCR) Provincial	Not later than 13 days after the reference month
and the state of t			Producer Price Index for Agriculture*	Quarterly	National Regional (except NCR)	Not later than 60 days after the reference quarter
17.	Corn Production Survey	PSA	Volume of Production Area Harvested Farmgate price	Quarterly	National Regional (except NCR) Provincial	Q1 to Q3: Not later than 29 days after the reference quarter

^{*} Designated statistical indicator (as of December 2023)



Desig	gnated Statistical Activity	Implementing Agency	Key Statistics/ Indicators	Frequency of Conduct	Geographic Disaggregation	Schedule of Data Dissemination/Release
or fridances		and the section of the first section and the section of the sectio				Q4: Not later than 20 days after the reference quarter
			Value of Production in Agriculture and Fisheries	Quarterly	National	Q1 to Q3: Not later than 39 days after the reference quarter
						Q4; Not later than 29 days after the reference quarter
				Annual	National (for selected	Preliminary: Not later than 29 days after the reference year
					commodities/species)	Revised: Not later than 129 days after the reference year
	Total district the state of the				Regional (for selected commodities/species)	Not later than 120 days after the reference year
					Provincial (by commodity group)	Not later than nine months after the reference year
			Seasonally Adjusted Value of Production in Agriculture and Fisheries	Quarterly	National (for selected commodities/species)	Q1 to Q3: Not later than 39 days after the reference quarter
			Agriculture and manenes		Communicarapedies)	Q4: Not later than 29 days after the reference quarter
			Producer Price Index for Agriculture*	Quarterly	National Regional (except NCR)	Not later than 60 days after the reference quarter
18.	Rice and Corn Stocks Survey: Household	PSA	Rice and Corn Stocks Inventory: Household	Monthly	National	Not later than five days after the reference month
19.	Rice and Corn Stocks Survey: Commercial	PSA	Rice and Corn Stocks Inventory: Commercial	Monthly	National	Not later than five days after the reference month

^{*} Designated statistical indicator (as of December 2023)

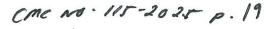


CMC NO. 115-2025 p.18

MASTER COPY

Desi	Designated Statistical Activity Ag		Key Statistics/ Indicators	Frequency of Conduct	Geographic Disaggregation	Schedule of Data Dissemination/Release
20.	Crops Production Survey: Household	PSA	Volume of Production Area Planted/Harvested	Quarterly	National Regional (except NCR)	Not later than 39 days after the reference quarter
		Number of Bearing Trees Farmgate Price Provincial	Provincial	Not later than 60 days after the reference quarter		
			5. Value of Production in Agriculture and Fisheries	Quarterly	National	Q1 to Q3: Not later than 39 days after the reference quarter Q4: Not later than 29 days after the reference quarter
				Annual	National (for selected commodities/species)	Preliminary: Not later than 29 days after the reference year Revised: Not later than 129 days after the reference year
					Regional (for selected commodities/species)	Not later than 120 days after the reference year
		Removed to the control of the contro			Provincial (by commodity group)	Not later than nine months after the reference year
		ACCEPTANT AND ACCEPTANT OF THE PROPERTY OF THE	Seasonally Adjusted Value of Production in Agriculture and Fisheries	Quarterly	National (for selected commodities/species)	Q1 to Q3: Not later than 39 days after the reference quarter Q4: Not later than 29 days after the reference quarter
		many invasional control of the contr	7. Producer Price Index for Agriculture*	Quarterly	National Regional (except NCR)	Not later than 60 days after the reference quarter
21.	21. Crops Production PS, Survey: Establishment	vey: Establishment 2. Area Plar		Quarterly	National Regional (except NCR)	Not later than 39 days after the reference quarter
		The designation of the second	3. Number of Bearing Trees 4. Farmgate Price		Provincial	Not later than 60 days after the reference quarter

^{*} Designated statistical indicator (as of December 2023)





Designated Statistical Activity	Implementing Agency	Key Statistics/ Indicators	Frequency of Conduct	Geographic Disaggregation	Schedule of Data Dissemination/Release
	Control and the Control and th	5. Value of Production in Agriculture and Fisheries	Quarterly	National	Q1 to Q3: Not later than 39 days after the reference quarter Q4: Not later than 29 days after
			Annual	National (for selected commodities/species)	the reference quarter Preliminary: Not later than 29 days after the reference year Revised: Not later than 129 days after the reference year
				Regional (for selected commodities/species)	Not later than 120 days after the reference year
				Provincial (by commodity group)	Not later than nine months after the reference year
		Seasonally Adjusted Value of Production in Agriculture and Fisheries	Quarterly	National (for selected commodities/species)	Q1 to Q3: Not later than 39 days after the reference quarter Q4: Not later than 29 days after the reference quarter
		Producer Price Index for Agriculture*	Quarterly	National Regional (except NCR)	Not later than 60 days after the reference quarter
22. Livestock and Poultry Survey: Household	PSA	Volume of Production Number of Heads/Birds Farmgate Prices	Quarterly	National Regional Provincial	Q1 to Q3: Not later than 39 days after the reference quarter Q4: Not later than 29 days after the reference quarter
		Value of Production in Agriculture and Fisheries	Quarterly	National	Q1 to Q3: Not later than 39 days after the reference quarter

^{*} Designated statistical indicator (as of December 2023)



Design	ated Statistical Activity	Implementing Agency					
	er er sen den franchische de Charles (1900 aus 1900 aus 19		and a service service and the				
earlier range manes, que es els						Q4: Not later than 29 days after the reference quarter	
				Annual	National (for selected commodities/species)	Preliminary: Not later than 29 days after the reference year Revised: Not later than 129 days after the reference year	
					Regional (for selected commodities/species)	Not later than 120 days after the reference year	
					Provincial (by commodity group)	Not later than nine months after the reference year	
			Seasonally Adjusted Value of Production in Agriculture and Fisheries	Quarterly	National (for selected commodities/species)	Q1 to Q3: Not later than 39 days after the reference quarter Q4: Not later than 29 days after the reference quarter	
		Amazon (A Tatalanga Angaranga Angaranga Angaranga Angaranga Angaranga Angaranga Angaranga Angaranga Angaranga	Producer Price Index for Agriculture*	Quarterly	National Regional (except NCR)	Not later than 60 days after the reference quarter	
	Livestock and Poultry Survey: Establishment	PSA	Volume of Production Number of Heads/Birds Farmgate Prices	Quarterly	National Regional Provincial	Q1 to Q3: Not later than 39 days after the reference quarter Q4: Not later than 29 days after the reference quarter	
			Value of Production in Agriculture and Fisheries	Quarterly	National	Q1 to Q3: Not later than 39 days after the reference quarter	
		many or property to the same of the same o			and the second s	Q4: Not later than 29 days after the reference quarter	

^{*}Designated statistical indicator (as of December 2023)

CMC NO. 115-2025 p. 21

esignated Statistical Activi	ly Implementing Agency	Key Statistics/ Indicators	Frequency of Conduct	Geographic Disaggregation	Schedule of Data Dissemination/Release
		Section Street Control of the Contro	Annual	National (for selected commodities/species)	Preliminary: Not later than 29 days after the reference year Revised: Not later than 129 days after the reference year
				Regional (for selected commodities/species)	Not later than 120 days after the reference year
				Provincial (by commodity group)	Not later than nine months after the reference year
		Seasonally Adjusted Value of Production in Agriculture and Fisheries	Quarterly	National (for selected commodities/species)	Q1 to Q3: Not later than 39 days after the reference quarter Q4: Not later than 29 days after the reference quarter
		Producer Price Index for Agriculture*	Quarterly	National Regional (except NCR)	Not later than 60 days after the reference quarter
24. Quarterly Commercia Fisheries Survey	PSA	Volume of commercial fisheries production	Quarterly	National Regional Provincial	Q1 to Q3: Not later than 39 days after the reference quarter Q4: Not later than 29 days after the reference quarter
		Value of Production in Agriculture and Fisheries	Quarterly	National	Q1 to Q3: Not later than 39 days after the reference quarter Q4: Not later than 29 days after the reference quarter
			Annual	National (for selected commodities/species)	Preliminary: Not later than 29 days after the reference year

^{*} Designated statistical indicator (as of December 2023)



CMC NO.115-2025 P. 22

Desig	gnated Statistical Activity	Implementing Agency	Key Statistics/ Indicators	Frequency of Conduct	Geographic Disaggregation	Schedule of Data Dissemination/Release
					The state of the s	Revised: Not later than 129 days after the reference year
Name and the state of the state		ė			Regional (for selected commodities/species)	Not later than 120 days after the reference year
Mark cottinuity franchisticus (Anther					Provincial (by commodity group)	Not later than nine months after the reference year
The defension contains the subsection of the sub			Seasonally Adjusted Value of Production in Agriculture and Fisheries	Quarterly	National (for selected commodities/species)	Q1 to Q3: Not later than 39 days after the reference quarter Q4: Not later than 29 days after
						the reference quarter
			Producer Price Index for Agriculture*	Quarterly	National Regional (except NCR)	Not later than 60 days after the reference quarter
25.	Quarterly Municipal Fisheries Survey	PSA	Volume of municipal fisheries production	Quarterly	National Regional Provincial	Q1 to Q3: Not later than 39 days after the reference quarter Q4: Not later than 29 days after the reference quarter
			Value of Production in Agriculture and Fisheries	Quarterly	National	Q1 to Q3: Not later than 39 days after the reference quarter Q4: Not later than 29 days after the reference quarter
				Annual	National (for selected commodities/species)	Preliminary: Not later than 29 days after the reference year Revised: Not later than 129 days after the reference year

^{*} Designated statistical indicator (as of December 2023)



Come no . 115-2025 p. 23

Desi	gnated Statistical Activity	Implementing Agency	Key Statistics/ Indicators	Frequency of Conduct	Geographic Disaggregation	Schedule of Data Dissemination/Release
made recovery, deliberation					Regional (for selected commodities/species)	Not later than 120 days after the reference year
				*	Provincial (by commodity group)	Not later than nine months after the reference year
			Seasonally Adjusted Value of Production in Agriculture and Fisheries	Quarterly	National (for selected commodities/species)	Q1 to Q3: Not later than 39 days after the reference quarter Q4: Not later than 29 days after the reference quarter
			Producer Price Index for Agriculture*	Quarterly	National Regional (except NCR)	Not later than 60 days after the reference quarter
26.	Quarterly Aquaculture Fisheries Survey	PSA	Volume of aquaculture municipal fisheries production	Quarterly	National Regional Provincial	Q1 to Q3: Not later than 39 days after the reference quarter Q4: Not later than 29 days after the reference quarter
			Value of Production in Agriculture and Fisheries	Quarterly	National	Q1 to Q3: Not later than 39 days after the reference quarter Q4: Not later than 29 days after the reference quarter
				Annual	National (for selected commodities/species)	Preliminary: Not later than 29 days after the reference year Revised: Not later than 129 days after the reference year
	to control to the con					Not later than 120 days after the reference year

^{*} Designated statistical indicator (as of December 2023)



Desi	gnated Statistical Activity	Implementing Agency	Key Statistics/ Indicators	Frequency of Conduct	Geographic Disaggregation	Schedule of Data Dissemination/Release
MARCHAN AND AND AND AND AND AND AND AND AND A					Provincial (by commodity group)	Not later than nine months after the reference year
			Seasonally Adjusted Value of Production in Agriculture and Fisheries	Quarterly	National (for selected commodities/species)	Q1 to Q3: Not later than 39 days after the reference quarter Q4: Not later than 29 days after the reference quarter
			Producer Price Index for Agriculture*	Quarterly	National Regional (except NCR)	Not later than 60 days after the reference quarter
27.	Quarterly Inland Fisheries Survey	PSA	Volume of inland municipal fisheries production	Quarterly	National Regional Provincial	Q1 to Q3: Not later than 39 days after the reference quarter Q4: Not later than 29 days after the reference quarter
			Value of Production in Agriculture and Fisheries	Quarterly	National	Q1 to Q3: Not later than 39 days after the reference quarter Q4: Not later than 29 days after the reference quarter
				Annual	National (for selected commodities/species)	Preliminary: Not later than 29 days after the reference year Revised: Not later than 129 days after the reference year
					Regional (for selected commodities/species)	Not later than 120 days after the reference year
			e Colonia de la		Provincial (by commodity group)	Not later than nine months after the reference year

^{*} Designated statistical indicator (as of December 2023)



Desi	gnated Statistical Activity	Implementing Agency	Key Statistics/ Indicators	Frequency of Conduct	Geographic Disaggregation	Schedule of Data Dissemination/Release
		and a section of the	Seasonally Adjusted Value of Production in Agriculture and Fisheries	Quarterly	National (for selected commodities/species)	Q1 to Q3: Not later than 39 days after the reference quarter Q4: Not later than 29 days after the reference quarter
			Producer Price Index for Agriculture*	Quarterly	National Regional (except NCR)	Not later than 60 days after the reference quarter
28.	Wholesale Price Survey of Selected Agricultural Commodities	PSA	Monthly Average Wholesale Prices for Cereals	Monthly	National Regional Provincial	Not later than eight days after the reference month
			Monthly Average Wholesale Prices for Other Selected Agricultural Commodities			Not later than 35 days after the reference month
29.	Wholesale Price Survey of Selected Commodities for the Generation of	PSA	Construction Materials Wholesale Price Index (CMWPI)	Monthly	National Capital Region	Not later than 15 days after the reference month
	Wholesale Price Index		General Wholesale Price Index (GWPI)*		Luzon Visayas Mindanao	Not later than 35 days after the reference month
Selection for the	Retail Price Survey of Selected Commodities for the Generation of Consumer Price Index	PSA	CPI and Inflation Rate for All Income Households* CPI and Inflation Rate for Bottom 30% Income Households* Seasonally Adjusted CPI* Purchasing Power of Peso	Monthly	National Regional Provincial Selected Cities	Not later than five days after the reference month
			Average Retail Price of Selected Agricultural Commodities			Not later than four days after the reference month

^{*} Designated statistical indicator (as of December 2023)



CMC NO. 115-2025 p. 26

Des	ignated Statistical Activity	Implementing Agency	Key Statistics/ Indicators	Frequency of Conduct	Geographic Disaggregation	Schedule of Data Dissemination/Release
			Bi-weekly Average Retail Prices of Selected Agricultural Commodities	Bi-weekly		1st phase: Not later than the 17th day of the reference month 2nd phase: Not later than the 30th day of the reference month
31.	Retail Price Survey of Selected Commodities for the Generation of	PSA	PSA 1. General Retail Price Index Monthly National Capital Region (GRPI)	Not later than 30 days after the reference month		
	Retail Price Index		Construction Materials Retail Price Index (CMRPI)			Not later than 15 days after the reference month
32.	Producer Price Survey for Manufacturing	PSA	Producer Price Index for Manufacturing	Monthly		Not later than 30 days after the reference month
33.	Monthly Integrated Survey of Selected Industries	PSA	Value of Production Index* Volume of Production Index* Value of Net Sales Index* Volume of Net Sales Index* Capacity Utilization Rate* Seasonally adjusted production and net sales indices	Monthly	National	Not later than 37 days after the reference month
34.	Quarterly Survey of Philippine Business and Industry	PSA	(Input to the estimation of the national accounts)	Quarterly	Regional	Q1 to Q3: Not later than 30 (preliminary), 60 (final) and 90 (revised) days after the reference quarter Q4: Not later than 15 (preliminary), 60 (final) and 90

^{*} Designated statistical indicator (as of December 2023)



Desig	gnated Statistical Activity	Implementing Agency	Key Statistics/ Indicators	Frequency of Conduct	Geographic Disaggregation	Schedule of Data Dissemination/Release
e tillgende met filt skyl skyl, for di		alas manakan kalan dari dari dari dari dari dari dari dari				(revised) days after the reference quarter
35.	Annual Survey of Philippine Business and Industry	PSA	Total employment Total revenue Total expense Total Compensation E-Commerce transactions Women-led Establishments	Annual April 2025 April 2026 April 2027 April 2028	National Regional (industry group)	Not later than 12 months after the distribution
36.	Input-Output Survey of Philippine Business and Industry	PSA	(Input to the estimation of the national accounts)	Every five years, conducted with the Census of Philippine Business and Industry April 2024 April 2029	National	Not later than 14 months after the distribution
37.	Occupational Wages Survey	PSA	Average monthly wage rates Average monthly basic pay Average monthly allowance	Every two years September 2024 September 2026 September 2028	National Regional	Not later than 12 months after the distribution
38.	Integrated Survey on Labor and Employment	PSA	Employment Job-contracting/ outsourcing Vacancies and Applicants Job-Related Trainings Measures of Safety Performance	Every two years September 2024 September 2026 September 2028	National Regional	Not later than 13 months after the distribution
39.	Survey on Information and Communications Technology	PSA	Proportion of establishments:	Every two years April 2025	National Regional	Not later than 16 months after the distribution



cmc No. 115-2025 p. 28

Designated Statistical Activity	Implementing Agency	Key Statistics/ Indicators	Frequency of Conduct	Geographic Disaggregation	Schedule of Data Dissemination/Release
		a. With owned and used computers and communication equipment b. With Internet c. With Website d. With e-commerce via the internet e. With business transaction via cellular mobile phone/Smartphone f. With social media Account 2. Proportion of employees: a. Who are routinely using computer at work b. Who are routinely using computer with internet connection/access at work	April 2027		
40. Survey on Research and Development Expenditures and Human Resources in the Government, Higher Education Institutions, Private Non-Profit Institutions and Private Industry		1. R&D expenditure as a proportion of gross domestic product 2. Number of R&D Researchers (in full-time equivalent) per million population	Annual	National	Not later than 18 months after the reference year



Desig	nated Statistical Activity	Implementing Agency	Key Statistics/ Indicators	Frequency of Conduct	Geographic Disaggregation	Schedule of Data Dissemination/Release
				ang disabit di tertukung dengan di dalah pah, intak teksor mangan digap di angah Dahan, sabar teksor		
	Administrative Data Syst Generation of Vital	PSA	Number of registered marriages	Annual	National Regional	Not later than 11 months after the reference year
	Statistics from the Civil Registration System		Number of registered births		Provincial City/Municipality	Not later than 12 months after the reference year
			Number of registered deaths			Not later than 13 months after the reference year
			Number of registered deaths by cause		National Regional	
			5. Proportion of children under five years of age whose births have been registered with a Civil Authority			Not later than 12 months after the release of final tables on births
			6. Maternal Mortality Ratio*		National	Not later than 12 months after the release of final tables on births and deaths
42.	Field Health Service	DOH	See Annex BR-16-20241115- 01b	Annual	National Regional	Not later than three months after the reference year
	Information System			Quarterly	Provincial Highly Urbanized Cities Independent Component	Not later than three months after the reference quarter
				Monthly	Cities Municipal and Component City	Not later than two months after the reference month
43.		DepEd	Number of Enrollees Number of Schools	Annual	National Regional	Within six months after the start or reference School Year
	Editorion Statistics	3. Number of Teachers			Schools Division	Within three months after the reference School Year

^{*} Designated statistical indicator (as of December 2023)

MASTER COPY

Desig	Designated Statistical Activity Implementation Ager		Key Statistics/ Indicators	Frequency of Geographic Disaggregation		Schedule of Data Dissemination/Release
			5. Number of Furniture and Seats 6. Teacher-Learner Ratio 7. Classroom-Learner Ratio 8. Seat-Learner Ratio 9. Gross Enrollment Rate 10. Net Enrollment 11. Transition Rate 12. Cohort Survival Rate 13. Completion Rate 14. Dropout Rate			
44.	Generation of Technical- Vocational Education and Training Statistics	TESDA	TVET Enrollees TVET Graduates Programs Registered under Unified TVET Program Registration and Accreditation System TVET Providers (Public and Private) Persons Assessed Persons Certified TVET Trainers Trained in Trainers Methodology Certification Rate	Annual	National Regional Provincial	Not later than six months after the reference year
45.	Generation of Higher Education Statistics	CHED	Number of higher education institutions	Annual	National Regional Provincial	Not later than the first quarter of the reference year
tika dipokapatan majaramaka kada sant tiapatan japat papa dalah			Number of higher education enrollees of current academic year Number of higher education graduates of previous academic year,			Not later than the second quarter of the reference year



eme no. 115-2025 p. 31

Designated Statistical Activity		Implementing Agency	Key Statistics/ Indicators	by Statistics/ Indicators Frequency of Conduct Geographic Disaggregation		Schedule of Data Dissemination/Release	
the time and the five case			by course/field of education 4. Number of higher			Not later than the third quarter of	
			education faculty of current academic year 5. Proportion of faculty with MS and PhD			the reference year	
46.	Generation of Overseas Employment Statistics	DMW	Number of deployed OFWs by Type of Hiring and other indicators Number of documented OFWs (Contracts Processed) by Type of Hiring and other indicators	Monthly	National	Not later than 20 working days after the reference month	
47.	Generation of Data on Inbound Visitors and Outbound Philippine Residents	DOT	Inbound Visitors classified by: Country of Residence Nationality Mode of Travel and Port of Entry Overseas Filipino	Monthly	National	Inbound: Not later than five working days after the reference month Outbound: Not later than 10 working days after the reference month	
			2. Outbound Philippine Residents classified by - Nationality - Country of destination	Annual		Not later than 10 working days after the reference year	
48.	Generation of Data on Arriving and Departing	Bl	Number of total arriving Filipinos	Monthly	National	Not later than 14 working days after the reference month	
	Filipino and Foreign Nationals		Number of total arriving foreign nationals	Annual .		Not later than 20 working days after the reference year	



CMC NO. 115 - 2025 p. 32

Desi	gnated Statistical Activity	Statistical Activity Implementing Key Statistics/ Indicators Frequency of Conduct Geo		Geographic Disaggregation	Schedule of Data Dissemination/Release	
grismustria kut eurigu dita			Number of total departing Filipinos Number of total departing foreign nationals			The state of the s
49.	Generation of Data on Power/Energy Production and	y Electricity Sales and	Annual	National Regional	Not later than six months after the reference year	
	Consumption		Total Petroleum Demand by Type of Product		National	
50.	Generation of Mineral Statistics	MGB	1. Volume of production of metallic minerals (gold, silver, copper, chromite, nickel, cobalt sulfide, scandium, oxalate, iron) 2. Value of production of metallic minerals (gold, silver, copper, chromite, nickel, cobalt sulfide, scandium, oxalate, iron)	Quarterly	National Regional Provincial	Not later than two months after the reference quarter
			Volume of production of non-metallic minerals (sand & gravel, basalt, aggregates, dolomite, limestone, cement raw materials) Value of production of non-metallic minerals (sand & gravel, basalt, aggregates, dolomite, limestone, cement raw materials)	Annual		Not later than six months after the reference year



eme No. 115-2005 p. 33

Designated Statistical Activity		atistical Activity Implementing Key Statistics/ Indicators		Frequency of Conduct	Geographic Disaggregation	Schedule of Data Dissemination/Release
51.	Generation of Forest Resources Statistics	FMB	Production of the following forest products: a. Lumber b. Logs c. Veneer d. Plywood	Quarterly		Not later than two months after the reference quarter
			Average Prices of the following forest products a. Logs b. Lumber c. Plywood		National Regional	
52.	Generation of Land Area Statistics	LMB	1. Land Surveyed: Political Boundary (Area in hectares) 2. Patents Issued (No. of lots and area in hectares) 3. Existing Land Use (No. of lots and area in hectares) 4. Patrimonial Properties (No. of lots and income/lease generated) 5. Friar Lands (Temporary suspended since 2011) 6. Management of Foreshore Lease (No. of lots and lease generated)	Semestral	National Regional Provincial	Second semester of previous year: Not later than March 15 First semester of the current year: Not later than August 15
53.	Generation of Data on Land Acquisition and Distribution	DAR	No. of hectares registered (Gross) No. of ARBs covered	Quarterly	National	Not later than 30 days after the reference quarter
54.	Generation of Construction Statistics	PSA	Number of Constructions Total Floor Area Value of Constructions	Monthly	National Regional Provincial	Not later than 50 days after the reference month



CMC NO · 115 - 2025 1. 34

Designated Statistical Activity		Statistical Activity Implementing Key Statistics/ Indicators Frequency of Geographic Disaggre		Geographic Disaggregation	Schedule of Data Dissemination/Release	
	from Approved Building Permits		4. Average Cost per sq. m.		City/Municipality	
55.	Generation of International Merchandise Trade Statistics	PSA 1. Value of Total Trade 2. Value of Imports 3. Value of Exports 4. Balance of Trade 5. Seasonally Adjusted Value of Exports and Imports Monthly National National Imports	National	Not later than 40 days after the reference month except for the last month of every quarter March, June, and September: Not later than 37 days after the reference month December: Not later than 27 days after the reference month		
			6. Unit Value Index	Quarterly		Not later than 60 days after the reference quarter
56.	Inventory of National Roads and Bridges	DPWH	1. Inventory of National Roads by: - Classification - Length - Surface Type - Condition 2. Inventory of National Bridges by: - Classification - Length - Surface Type - Condition	Annual	National Regional	Not later than two months after the reference year



Designated Statistical Activity				Frequency of Conduct	Geographic Disaggregation	Schedule of Data Dissemination/Release
57.	Inventory of Local Roads and Bridges	DILG	1. Inventory of Local Roads by: - Classification - Length - Type - Condition - Name - Importance 2. Inventory of Local Bridges by: - Classification - Length - Type - Condition	Annual	Provincial City/Municipality Barangay	Not later than two months after the reference year
58.	Generation of Infrastructure Project Status Statistics	DPWH	Percent Accomplishment Total Project Cost	Quarterly	National	Not later than two weeks after the reference quarter
59.	Generation of National Government (NG) Cash and Treasury Operations Statistics	ВТг	Cash Operations Report 1. NG Revenue 2. NG Expenditure 3. NG Surplus/Deficit 4. NG Financing 5. NG Cash Balance	Monthly Annual	National	Not later than 18 working days after the reference month except for January, February and December January: Not later than two weeks after the release of the annual report February: Not later than one month after the release of the



Desig	nated Statistical Activity	Implementing Agency	Key Statistics/ Indicators	Frequency of Conduct	Geographic Disaggregation	Schedule of Data Dissemination/Release
						annual report December/Annual: Not later than two months after the reference year
			6. NG Outstanding Debt	Monthly Annual		Not later than 22 working days after the reference month
60.	Generation of Statistics on Internal Revenue Collection	BIR	Internal Revenue Collection	Monthly	National Regional Provincial	Preliminary: Not later than 30 days after the reference month Final: Not later than 60 days after the reference year
				Quarterly		Preliminary: Not later than 30 days after the reference quarter Final: Not later than 60 days after the reference year
				Semestral		Preliminary: Not later than 30 days after the reference semester Final: Not later than 60 days after the reference year
				Annual		Annual: Not later than 60 days after the reference year
61.	Generation of Customs Collection Statistics	BOC	BOC Collection by type of tax	Monthly	National	Preliminary: Not later than first week after the reference month



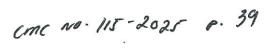
cmc no. 115-2025 p. 37

Desig	nated Statistical Activity	Implementing Agency	Key Statistics/Indicators	Frequency of Conduct	Geographic Disaggregation	Schedule of Data Dissemination/Release
Service Services						Final: Not later than 20 days after the reference month
				Annual		Not later than 60 days after the reference year
62.	Generation of Monetary and Banking Statistics	BSP				ay yaan ayali ki ki ki ka ayaa da ayaa ahaa ahaa ahaa ahaa ahaa
	a. Depository Corporations Survey (DCS)		Net foreign assets of depository corporations Domestic claims of depository corporations Liquidity aggregates included in broad money	Monthly	National	Not later than one month after the reference month
	b. Central Bank Survey (CBS)		Net foreign assets of the central bank Domestic claims of the central bank Reserve money	Monthly	National	Not later than 14 days after the reference month
	c. Total Resources of the Philippine Financial System		Total resources of universal and commercial banks Total resources of thrift banks Total resources of digital banks Total resources of rural and cooperative banks Total resources of non-banks	Monthly	National	Not later than 45 days after the reference month



Designated Statistical Activit	Implementing Agency	Key Statistics/ Indicators	Frequency of Conduct	Geographic Disaggregation	Schedule of Data Dissemination/Release
d. Loans Outstanding for Production and Consumer Loans: Universal and Commercial Banks	r	Loans Outstanding of Residents (for production by economic activity, for consumer loans, under BSP reverse repurchase agreements) Loans Outstanding of Nonresidents Total Loans Outstanding of Residents and Nonresidents	Monthly	National	Not later than one month after the reference month
e. Total Loans (Gross), Loan Loss Provisions and Non-Performing Loans (NPL) by Type of Universal and Commercial Banks		 Total Loans Gross Non- Performing Loans Net Non- Performing Loans Loan Loss Provision Gross NPL/Total Loans (in ratio) Net NPL/Total Loans (in ratio) 	Monthly	National	Not later than 45 days after the reference month
D. Derived Data Systems		A consequence of the second se		And a second control of the control	The state of the s
63. Generation of Poverty Statistics	PSA	Poverty threshold* Poverty Incidence* Magnitude of poor Food threshold Subsistence incidence Magnitude of food poor	Every two years	Regional	Not later than eight months after the reference year following the conduct of FIES
Marchania con commen		7. Poverty incidence for basic sectors			Not later than 15 months after the reference year

^{*} Designated statistical indicator (as of December 2023)





Desig	gnated Statistical Activity	Implementing Agency	Key Statistics/ Indicators	Frequency of Conduct	Geographic Disaggregation	Schedule of Data Dissemination/Release
64.	Generation of Census-based Population Projections	PSA		After every decennial census year	National	Not later than six months after the release of the detailed characteristics
					Regional Provincial City/Municipality	Not later than 12 months after the release of the detailed characteristics
65.	Compilation of National Accounts	PSA	Gross Domestic Product Gross Value Added Expenditure items	Quarterly	National	Q1 to Q3: Not later than 40 days after the reference period Q4: Not later than 30 days after the reference period
				Annual	National	Not later than 30 days after the reference period
And the state of t					Regional	Not later than 120 days after the reference year
			Net Primary Income Gross National Income	Quarterly	National	Q1 to Q3: Not later than 40 days after the reference period Q4: Not later than 30 days after
			All and a second			the reference period
-		Approximate of the	Company of the Compan	Annual		Not later than 30 days after the reference period
66.	Estimation of Seasonally Adjusted National Accounts	PSA	Gross Domestic Product Gross Value Added Expenditure items Net Primary Income Gross National Income	Quarterly	National	Q1 to Q3: Not later than 40 days after the reference period Q4: Not later than 30 days after the reference period

CMC NO. 115-2025 p. 40



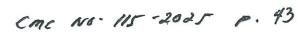
Desi	gnated Statistical Activity	Implementing Ageпсу	Key Statistics/ Indicators	Frequency of Conduct	Geographic Disaggregation	Schedule of Data Dissemination/Release
			ный жиний жилий жилий от орган уни выположений фонформент чести от отположений и чести от организации от отключ Постительной жилий от отключений от	and the state of t	and the second second contract of the second	
67.	Preparation of the Input- Output Tables	PSA	I-O Transaction Table Technical Coefficient Matrix Leontief Inverse Matrix	Every five years	National	Not later than 12 months after the release of the results of the Input-Output Survey of Philippine Business and Industry (IOSPBI)
68.	Preparation of the Food Balance Sheet	PSA	Per Capita, Supply of Food, Calories, Proteins, and Fats, Philippines Percent Distribution of Calories, Proteins, and Fats, by Source, Philippines	Annual	National	Not later than six months after the reference year
69.	Compilation of Consolidated Accounts and Income and Outlay Accounts	PSA	National disposable income Saving Net lending/Net borrowing Factor shares	Annual	National	Not later than six months after the reference year
70.	Compilation of External Accounts	BSP		anganing the sign profession (to be supplied the assert and major section) against design against the sign of the section of t	and production to the time state of the control of the depth of the control of th	
	a. Balance of Payments		Main Table (BOP) Net Goods Services Net Primary Income Net Secondary Income Net Capital Account Net Direct Investments Net Portfolio Investments Net Financial Derivatives Net Other Investments Net Other Investments Change in Net Reserves	Quarterly	National .	Not later than 11 weeks after the reference quarter



resignated Statistical Activity	Implementing Agency	Key Statistics/ Indicators	Frequency of Conduct	Geographic Disaggregation	Schedule of Data Dissemination/Release
b. International Reserves	Agency	1. Gross International Reserves 2. Reserve Position in the Fund 3. Gold 4. SDRs 5. Foreign Investments 6. Foreign Exchange 7. Gross International Reserves 8. Gross International Reserves by Annual	Monthly	National	Preliminary: Not later than one week after the reference month Final: Not later than the 19th day after the reference month
		Growth Rate (in %) and Liabilities 9. Net International Reserves 10. Reserve Adequacy Measures by Import Cover 11. Short-Term External Debt Cover (Original Maturity and Residual Maturity)			
c. External Debt		Total External Debt by type of debt, borrower, institutional creditor, country profile	Quarterly	National	Not later than 11 weeks after the reference quarter
d. External Debt Ratios		Levels and associated ratios on the following) 1. Debt Service Burden 2. Export shipments 3. Exports of goods and receipts from services and income 4. Current account receipts	Monthly (cumulative)	National	Not later than 11 weeks after the reference month



Desig	gnated Statistical Activity	Implementing Agency	Key Statistics/ Indicators	Frequency of Conduct	Geographic Disaggregation	Schedule of Data Dissemination/Release
			5. Gross National Income 6. Gross Domestic Product 7. External Debt 8. External Debt-Public to GDP 9. External Debt-Private to GDP 10. Gross International Reserves	y		
	e. International Investment Position		Assets 1. Direct Investment 2. Portfolio Investment 3. Financial Derivatives 4. Other Investment 5. Reserve Assets Liabilities 1. Direct Investment 2. Portfolio Investment 3. Financial Derivatives 4. Other Investment	Quarterly	National	Not later than three months after the reference quarter
	f. Data Template on International Reserves and Foreign Currency Liquidity		Official reserve assets and other foreign currency assets (approximate market value) Predetermined short-term net drains on foreign currency assets (nominal value) Contingent short-term net drains on foreign currency assets (nominal value)	Monthly	National	Not later than one month after the reference month





Designated Statistical Activity	Implementing Agency	Key Statistics/Indicators	Frequency of Conduct	Geographic Disaggregation	Schedule of Data Dissemination/Release
National Nutrition Survey	DOST-FNRI	Measures of malnutrition 1. Prevalence of underweight/wasting/stunting by age group and by sex;	Every five years	National Regional	Preliminary: Not later than six months after the reference year Final: Not later than 12 months after the reference year
		O to less than 5 years old (0 to 59 months) 5 to 10 0 years old 10 years and 1 month to 19 years old 20 years old and above (chronic energy deficiency)			
		Prevalence of nutritionally-at-risk pregnant women		National	
		Prevalence of underweight among lactating mothers (chronic energy deficiency)		National	
		Prevalence of android obesity among adults based on high waist-hip ratio and on high waist circumference by age group and by sex		National Regional	
		5. Prevalence of overweight and obesity by age group and by sex		National Regional	
		5. Prevalence of anemia by age group and by sex		Nalional	
		- 6 to 11 months old - 1 to 5 years old - 6 to 12 years old - 13 to 19 years old - 20 to 59 years old - 60 years old above			
A CONTRACTOR OF THE CONTRACTOR		Pregnant Lactaing			
		Prevalence of anemia among pregnant women and among lactating mothers		National	
		Pregnant Lactating Median urinary iodine concentration (UIC) 8 Percentage UIC <50 mcg/L by age and physiologic groups		National	
		- 6 to 12 years old - 60 years old and above - (WRA, not preg/not factaling) - Pregnant women - Lactating mothers		·	

g.

CMC NO. 115-2024 p. 46

MASTER COPY

Designated Statistical Activity	Implementing	Key Statistics/Indicators	Frequency of Conduct	Geographic Disaggregation	Schedule of Data Dissemination/Release
ield Health Service Information system	Agency DOH	I. Family Planning Services 1. New acceptors 2. Other acceptors 3. Drop-outs 4. Current users 5. Demand satisfied with Modern Family Planning Methods	Quarterly	Regional Provincial Highly Urbanized C ty (HUC) Independent Component City (ICC) Municipal and Component	Not later than three months after the reference quarter Not later than three months after the
		II. Maternal Care and Services A. Antenatal Care 1. Women who delivered and provided with at least eight (8) or more antenatal care 2. Pregnant women seen according to their nutritional status 3. Women pregnant for the first time given at least two (2) doses of Tetanus Diptheria (Td)-Containing Vaccine 4. Women pregnant for the second time or more given at least three (3) doses of Td-Containing Vaccine (Td2 Plus) 5. Pregnant women who completed fron with Folic Acid Supplementation 6. Pregnant women who completed Multiple Micronutrient Supplementation 7. High-risk pregnant women who completed Calcium Carbonate Supplementation 8. Pregnant women screened for Hepatitis B 9. Pregnant women screened reactive for Hepatitis B 10. Pregnant women tested for Complete Blocd Count (CBC) or Hemoglobin (Hgb) & Hematocrit (Hct) Count 11. Pregnant women tested for CBC or Hgb & Hct Count diagnosed with Anemia 12. Pregnant women screened for Gestational Diabetes		indicators (e.g., Local Government Health Scorecard, Seal of Good Local Governance)	reference quarter

Je.



cme NO. 115-2025 P. 47

Designated Statistical Activity	Implementing Agency	Key Statistics/Indicators	Frequency of Conduct	Geographic Disaggregation	Schedule of Data Dissemination/Release
		II. Maternal Care and Services B. Intrapartum Care and Delivery Outcome 1. Total number of women who delivered a live baby or stillbirth/fetal death 2. Deliveries attended by Skilled Health Professionals 3. Facility-Based Deliveries 4. Deliveries by type: (a) Vaginal; and (b) Cesarean 5. Pregnancy by outcome: (a) Full term; (b) Pre term; (c) Fetal Death; and (d) Abortion. 6. Live births by birth weight			Not later than three months after the reference quarter
		II. Maternal Care and Services C. Postnatal and Newborn Care 1. Postpartum women together with their newborn who completed at least four (4) postnatal care 2. Postpartum women who completed iron with Folic Acid Supplementation 3. Postpartum women who received Vitamin A Supplementation			Not later than three months after the reference quarter

Ju



cmc No. 115 -2025 1.48

Designated Statistical Activity	Implementing Agency	Key Statistics/Indicators	Frequency of Conduct	Geographic Disaggregation	Data Dissemination/Release
2 - Land Control of the Control of t	A Mary Marie Contract	III, Child Care and Services	Monthly		Not later than two months after the
1		A. Immunization Services for Infants and			reference month
		Children			
		1. Children protected at birth (CPAB) from			
		Neonatal Tetanus			
		2. Newborns/infants vaccinated with Bacillus			
		Calmette-Guerin (BCG)			
		3. Newborns vaccinated with Hepatitis-B			
		Antigen: (a) Within 24 hours after birth; or (b)			
		More than 24 hours up to 14 days after birth			
		4. Infants who completed three (3) doses of			
		Diphtheria, Tetanus, Pertussis, Haemophilus			
		influenzae type 8, Hepatitis B (DPT-HiB-		La constant de la con	
		HepB/Pentavalent) Antigen		and the second s	
		5. Infants who completed three (3) doses of			
		Oral Polio Vaccine (OPV)			
		Infants who completed two (2) doses of			
		Inactivated Polio Vaccine (IPV)			
		7. Infants who completed three (3) doses of			
		Pneumococcal Conjugate Vaccine (PCV)	1		en e
		Children vaccinated with two (2) doses of			
		Measles Mumps Rubella (MMR) Vaccine			
		9. Fully-Immunized Children (FIC)		S. A. S.	
		10. Completely Immunized Children (CIC)			in a fair
		11. Grade 1 and Grade 7 Learners given one		Table 1	
		(1) dose of Tetanus-Diphtheria Toxoid (Td)			
		Vaccine			
		12. Grade 1 and Grade 7 Learners given one			-
		(1) dose of Measles Rubella (MR) Vaccine	1	1	1

Jo

Designated Statistical Activity	Implementing Agency	Key Statistics/Indicators	Frequency of Conduct	Geographic Disaggregation	Data Dissemination/Release
	Agency	III. Child Care and Services B. Nutrition Services for Infants and Children 1. Newborns initiated on breastfeeding within one (1) hour after birth 2. Infants with low birth weight given complete Iron Supplements 3. Antenatal care check-ups provided with breastfeeding counselling 4. Postnatal care or any check-ups provided with infant and young child feeding counselling 5. Infants (6-11 months old) and children (12-59 months old) who completed Vitamin A Supplementation 6. Infants (6-11 months old) and children (12-23 months old) who completed Routine Micronutrient Powder (MNP) Supplementation 7. Infants (6-11 months old) and children (12-23 months old) who completed Lipid-Based Nutrient Supplement - Small Quantity (LNS-SQ) Supplementation 8. Children (0-59 months old) with Moderate Acute Mainutrition (MAM) enrolled to Supplementary Feeding Program (SIFP) 9. Children (0-59 months old) with MAM according to disposition: (a) Cured; (b) Not	Quarterly except #8-11 which shall be conducted annually		Not later than three months after the reference quarter except #8-11 which shall not be later than three months after the reference year
		cured; (c) Defaulted; and (d) Died 10. Children (0-59 months old) with Severe Acute Malnutrition (SAM) who without III. Child Care and Services C. Management of Sick Infants and Children 1. High-risk infants and children with Measles and/or Persistent Diarrhea who received Vitamin A Capsule aside from Routine Supplementation 2. Diarrhea cases among children 0-59 months old who received: (a) Oral Rehydration Solution (ORS); and (b) ORS and Zinc Drops or Syrup 3. Pneumonia cases among children 0-59 months old who received treatment	Quarterly		Not later than three months after the reference quarter

1

CMC NO. 115-2025 P.50

MASTER COPX

Designated Statistical Activity	Implementing Agency	Key Statistics/Indicators	Frequency of Conduct	Geographic Disaggregation	Schedule of Data Dissemination/Release
		IV. Oral Health Care and Services 1. Infants (0-11 months old) who had their first dental visit 2. Individuals who visited a facility-based and non-facility-based oral health care professional	Quarterly		Not later than three months after the reference quarter
		V. Non-Communicable Disease (NCD) Prevention and Control Services A. Lifestyle-Related Risk Factors 1. Adults (20-59 years old) and elderlies (60 years old and above) who were risk-assessed using the Philippine Package of Essential NCD Interventions (PhilipEN) Protocol 2. Adults and elderlies who are current smokers based on the PhilipEN Protocol 3. Adults and elderlies who are binge drinkers based on the PhilipEN Protocol 4. Adults and elderlies with insufficient physical activities based on the PhilipEN Protocol 5. Adults and elderlies who consumed unhealthy diet based on the PhilipEN Protocol 6. Adults and elderlies who are overweight based on the PhilipEN Protocol 7. Adults and elderlies who are obese based on the PhilipEN Protocol	Quarterly		Not later than three months after the reference quarter

9.

MASTER CORY

Come NO- 115 - 2021 p. 51

Designated Statistical Activity	Implementing Agency	Key Statistics/Indicators	Frequency of Conduct	Geographic Disaggregation	Schedule of Data Dissemination/Release
		V. NCD Prevention and Control Services B. Cancer Prevention and Control 1. Wornen 30-65 years old screened/assessed for cervical cancer using: (a) Visual Inspection with Acetic Acid (VIA); (b) Pap Smear; (c) Human Papillomavirus Deoxyribonucleic Acid (HPV DNA); and (d) assessment 2. Women 30-65 years old found suspicious for cervical cancer 3. Women 30-65 years old found suspicious for cervical cancer and linked to care: (a) Treated; and (b) Referred 4. Women 30-65 years old found positive for precancerous lesions 5. Women 30-65 years old found positive for precancerous lesions and linked to care: (a) Treated; and (b) Referred 6. High-risk asymptomatic or symptomatic women 30-69 years old provided with Breast Cancer Early Detection Services: (a) Clinical Breast Examination; and (b) Mammogram 7. High-risk asymptomatic or symptomatic women 30-69 years old found with remarkable/significant results: (a) Clinical Breast Examination; and (b) Mammogram 8. High-risk asymptomatic or symptomatic women 30-69 years old found with remarkable/significant results: (a) Clinical			Not later than three months after the reference quarter
		(a) Treated: and (b) Referred V. NCD Prevention and Control Services C. Cardiovascular Disease Prevention and Control 1. Adults (20-59 years old) and elderlies (60 years old and above) identified as hypertensive based on the PhilPEN Protocol 2. Adults and elderlies identified as hypertensive and provided with antihypertensive medications	Quarterly		Not later than three months after the reference quarter

9.





Designated Statistical Activity	Implementing Agency	Key Statistics/Indicators	Frequency of Conduct	Geographic Disaggregation	Data Dissemination/Release
		V. NCD Prevention and Control Services D. Diabetes Mellitus Prevention and Control 1. Adults (20-59 years old) and elderlies (60 years old and above) identified with Type II Diabetes based on the PhilPEN Protocol 2. Adults and elderlies identified with Type II Diabetes and provided with antidiabetic medications	Quarterly		Not later than three months after the reference quarter
		V. NCD Prevention and Control Services E. Blindness Prevention Program 1. Adults (20-59 years old) with eye complaints screened for visual acuity 2. Adults identified with eye disease/s and referred to eye care professionals 3. Senior citizens (60 years old and above) screened for visual acuity 4. Senior citizens identified with eye disease/s and referred to eye care professionals	Annual		Not later than three months after the reference year
		V. Non-Communicable Disease Prevention and Control Services F. Immunization for Senior Citizens 1. Senior citizens (60 years old and above) who received one (1) dose of Pneumococcal Polysaccharide Vaccine (PPV) 2. Senior citizens who received one (1) dose of Influenza Vaccine	The state of the s		Not later than three months after the reference year
		VI. Infectious Disease Prevention and Control Services A. Filariasis Prevention and Control 1. Case Detection Rate of Lymphatic Filariasis 2. Individuals examined with lymphedema and/or elephantiasis 3. Individuals examined with hydrocele 4. Individuals who received one (1) dose of Triple-Drug Therapy	Annual		Not later than three months after the reference year

CMC NO-115-2025 P. 53



Designated Statistical Activity	Implementing Agency	Key Statistics/Indicators	Frequency of Conduct	Geographic Disaggregation	Schedule of Data Dissemination/Release
	NGAN!	VI. Infectious Disease Prevention and Control Services B. Schistosomiasis Prevention and Control 1. Suspected Schistosomiasis cases seen 2. Confirmed Schistosomiasis cases 3. Confirmed Schistosomiasis cases treated 4. Confirmed Schistosomiasis cases referred to hospital facility 5. Heavy intensity Schistosomiasis infection 6. Individuals dewormed with one (1) dose of Praziquantel during mass drug aministration (MDA)	Annual		Not later than three months after the reference year
		VI. Infectious Disease Prevention and Control Services C. Soil-Transmitted Helmimthiasis (STH) Prevention and Control 1. Confirmed STH cases 2. Cofnirmed STH cases treated 3. Preschool-aged children or PSAC (1-4 years old) who were dewormed during the Round 1 (Jan to Jun) of the calendar year 4. PSAC (1-4 years old) who were dewormed during the Round 2 (Jul to Dec) of the calendar year 5. School-aged children or SAC (5-14 years old) who were dewormed during the Round 1 (Jan to Jun) of the calendar year 6. SAC (5-14 years old) who were dewormed during the Round 2 (Jul to Dec) of the calendar year 7. Adolescents (15-19 years old) who were dewormed during the Round 1 (Jan to Jun) of the calendar year 8. Adolescents (15-19 years old) who were dewormed during the Round 2 (Jul to Dec) of the calendar year			Not later than three months after the reference quarter

Q:

CMC NO. 115 - 2021 P. 54



Designated Statistical Activity	Implementing Agency	Key Statistics/Indicators	Frequency of Conduct	Geographic Disaggregation	Schedule of Data Dissemination/Release
	732.101	VI. Infectious Disease Prevention and Control Services D. HIV-AIDS/STI Prevention and Control 1. Pregnant women screened for Syphilis 2. Pregnant women positive for Syphilis 3. Pregnant women screened for HIV 4. Pregnant women screened reactive for HIV	Quarterly		Not later than three months after the reference quarter
		VI. Infectious Disease Prevention and Control Services E. Tuberculosis (TB) Prevention and Control 1. TB Case Notification Rate (CNR) - all forms 2. Drug-resistant TB Notification Rate 3. Treatment Success Rate (TSR), Drug-Sensitive TB (DSTB) - all forms 4. TSR, Multidrug-Resistant TB (MDRTB) 5. Population Testing Rate 6. TB Preventive Treatment (TPT) Coverage Rate for TB contacts 7. TPT Coverate Rate for People Living with HIV (PLHIV)	Annual		Not later than three months after the reference year
		VI, Infectious Disease Prevention and Control Services F. Leprosy Prevention and Control 1. Leprosy Prevalence Rate 2. Case Detection Rate 3. Cases who completed fixed duration of Multi Drug Therapy (MDT) 4. Leprosy cases treated 5. Newly detected cases with Grade 2 disabilities	Annual		Not later than three months after the reference year

Ji

cme No. 115-2025 p.55



Designated Statistical Activity	Implementing Agency	Key Statistics/Indicators	Frequency of Conduct	Geographic Disaggregation	Data Dissemination/Release
		VI. Infectious Disease Prevention and Control Services G. Rabies Control 1. Category I Rabies exposure 2. Category II Rabies exposure 4. Category III Rabies exposure 4. Category III Rabies exposure who received complete dose of Anti-Rabies Vaccine 5. Category III Rabies exposure who received complete dose of Anti-Rabies Vaccine and Single Dose of Rabies Immunoglobulin 6. Dog-mediated and cat-mediated Rabies exposure	Quarterly		Not later than three months after the reference quarter
		VII. Environmental Health and Sanitation Services A. Water Supply and Services 1. Households with access to basic safe water supply (Level I, II, III) 2. Households using safely managed drinking- water services	Quarterly		Not later than three months after the reference quarter
		VII. Environmental Health and Sanitation Services B. Sanitation Facility and Services 1. Households with basic sanitation facility 2. Households using safely managed sanitation service	Quarterly		Not later than three months after th reference quarter
		VII, Environmental Health and Sanitation Services C. Zero Open Defacation (ZOD) Area 1, ZOD Municipality/City	Quarterly		Not later than three months after the reference quarter
		VIII. Demographics A. Public Health Workers 1. Number and Ratio of Physicians 2. Number and Ratio of Dentists 3. Number and Ratio of Public Health Nurses (PHN) 4. Number and Ratio of Midwives 5. Number and Ratio of Nutritionists 6. Number and Ratio of Medical Technologists 7. Number and Ratio of Sanitary Engineers 8. Number and Ratio of Sanitary Inspectors 9. Number and Ratio of Active Barangay Health Workers (BHWs)	Annual		Not later than three months after the reference year

9:



CMC NO-115-2025 P.56

Designated Statistical Activity	Implementing Agency	Key Statistics/Indicators	Frequency of Conduct	Geographic Disaggregation	Data Dissemination Release
		VIII. Demographics	Annual		Not later than three months after th
		B. Primary Care Facilities			reference year
		1. Number and Ratio of Health Centers			
		(Municipal/City Health Centers, Rural Health		Total State of the	
		Units)			
		2. Number and ratio of Barangay Health			
į		Stations			Not later than three months after th
		IX. Natality	Quarterly		reference quarter
		Adolescent Birth Rate			
-		X. Morbidity	Monthly		Not later than two months after the
		1. Number of cases, by type of disease, age			reference month
		and sex			
		 Infectious and Parasitic Diseases 		*	
		- Neoplasms			
		- Diseases of the Blood and Blood-forming		1	
		Organs and Disorders involving the Immune			1
1		Mechanism	10	į	
		 Endocrine, Nutritional and Metabolic 			
		Diseases			
		- Mental and Behavioural Disorders			
		- Diseases of the Nervous System			
		- Diseases of the Eye and Adnexa			
		- Diseases of the Ear and Mastoid Process			
		- Diseases of the Circulatory System			
		- Diseases of the Respiratory System			
		- Diseases of the Digestive System			•
1		- Diseases of the Skin and Subcutaneous			
		Tissue			of databases
A STATE OF THE STA		- Diseases of the Musculoskeletal System and		1	
i		Connective Tissue			
		- Diseases of the Genitourinary System			
		- Pregnancy, Childbirth and the Puerperium		1	
		- Conditions Originating in the Perinatal Period			• ·
i		- Congenital Malformations, Deformations and			Para de la companya d
1		Chromosomal Abnormalities			
		- Sysmptoms. Signs and Abnormal Clinical and	9	1	
1		Laboratory Findings not elsewhere classified			Service of the servic
1		- Injury. Poisoning and other consequences of			

ge.